DANUBE TRANSNATIONAL SURVEY

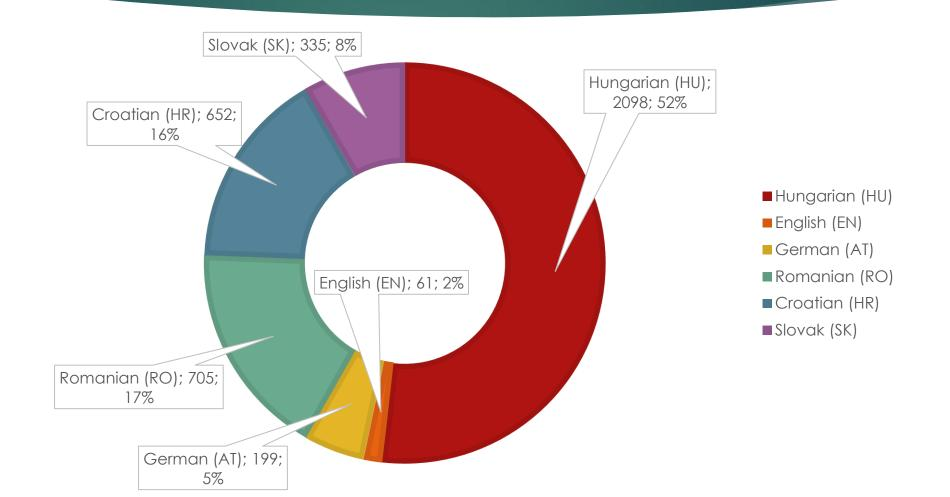
2021

ONLINE INTERVIEW OF 4050 PEOPLE

2020.12.29 – 2021.07.28.

Demographic characteristics of online research:

by language



Demographic characteristics of online research :

Which country do you live in at present?

Hungary	2001	French	8	Finland	3
Romania	692	The Netherlands	7	Japan, Ireland, Slovenia	2-2
Croatia	630	USA	7	Denmark, UAE, North	1-1
Slovakia	325	Czech Republic	7	Macedonia, Estonia, EU,	
Austria	209	Canada	6	Hong Kong, Israel, China, Luxemburg,	
Germany	37	Poland	6	Malta, Portugal, Switzerland,	
United Kingdom	18	Bosnia and Herzegovina	5	Sweden, New Zealand	
Italy	16	No answer	5		
Serbia	16	Greek	3		
Belgium	12	Norway	3		
Spain	11	Russia	3		

Demographic characteristics of online research :

by gender



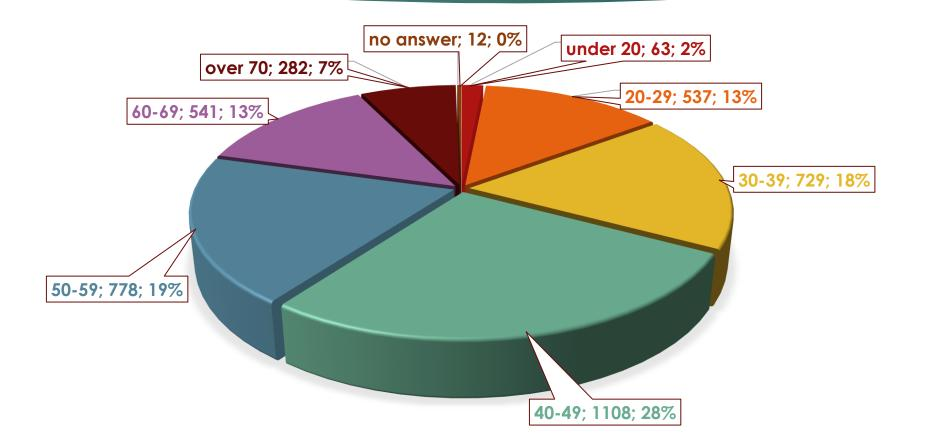
Demographic characteristics of online research

by gender

	HU	RO	AT	SK	HR	EN	FULL SAMPLE
male	18,83%	28,37%	22,61%	21,79%	17,02%	29,51%	20,79%
female	80,79%	71,06%	74,87%	77,61%	81,29%	70,49%	78,47%
I do not wish to answer	0,38%	0,57%	2,51%	0,60%	1,69%	0,00%	0,74%
SUMMA	100,00%	100,00%	100,00%	100,00%	100,00%	100,00%	100,00%

Demographic characteristics of online research:

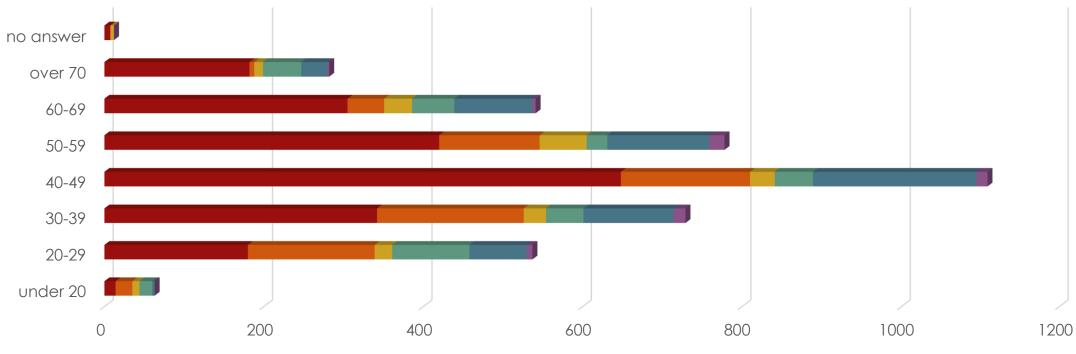
by age



Demographic characteristics of online research:

by age

4050 people, broken down by language of fill



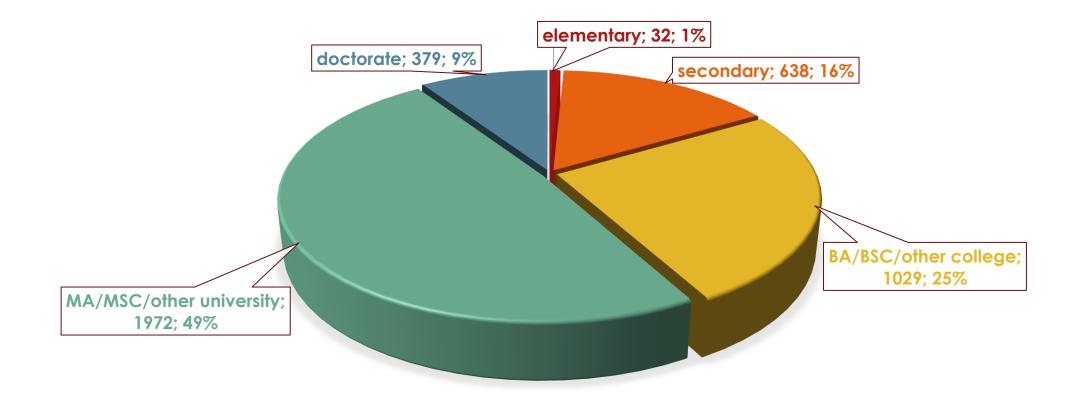
Demographic characteristics of online research:

by age

	HU	RO	AT	SK	HR	EN	FULL SAMPLE
Under 20	0,67%	2,98%	4,52%	4,78%	0,46%	0,00%	1,56%
20-29	8,58%	22,55%	11,06%	28,96%	11,04%	11,48%	13,26%
30-39	16,3%	26,10%	14,07%	14,03%	17,33%	24,59%	18%
40-49	30,89%	22,98%	15,58%	14,33%	31,44%	22,95%	27,36%
50-59	20,02%	17,87%	29,65%	7,76%	19,63%	31,15%	1 9 ,21%
60-69	14,54%	6,52%	17,59%	15,82%	15,03%	6,56%	13,36%
Over 70	8,67%	0,85%	5,53%	14,33%	5,06%	3,28%	6,96%
No answer	0,33%	0,14%	2,01%	0,00%	0,00%	0,00%	0,30%
SUMMA	100% 2098	100% 705	100% 199	100% 335	100% 652	100% 61	100% = 4050

Demographic characteristics of online research:

by educational qualification

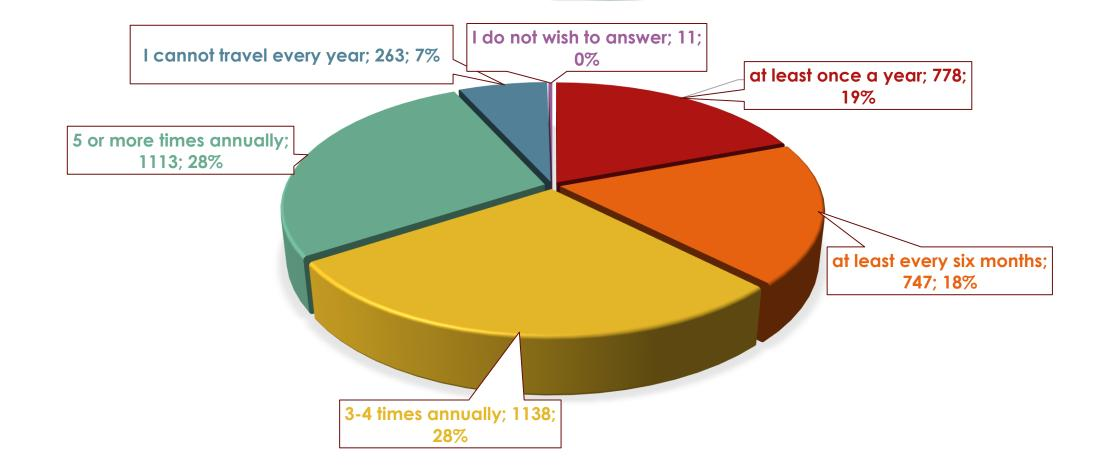


Demographic characteristics of online research

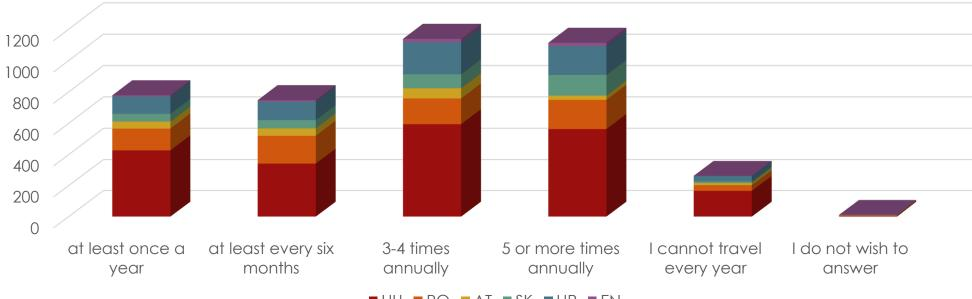
by educational qualification

	HU	RO	AT	SK	HR	EN	FULL SAMPLE
elementary	16	7	5	4	0	0	32
secondary	375	90	7	105	59	2	638
BA/BSC/other college	620	252	48	53	48	8	1029
MA/MSC/ other university	948	293	119	100	473	39	1972
doctorate	139	63	20	73	72	12	379
SUMMA	2098	705	199	335	652	61	4050

How often do you spend your spare time in a place other than where you live – in another town or another country?



How often do you spend your spare time in a place other than where you live – in another town or another country?



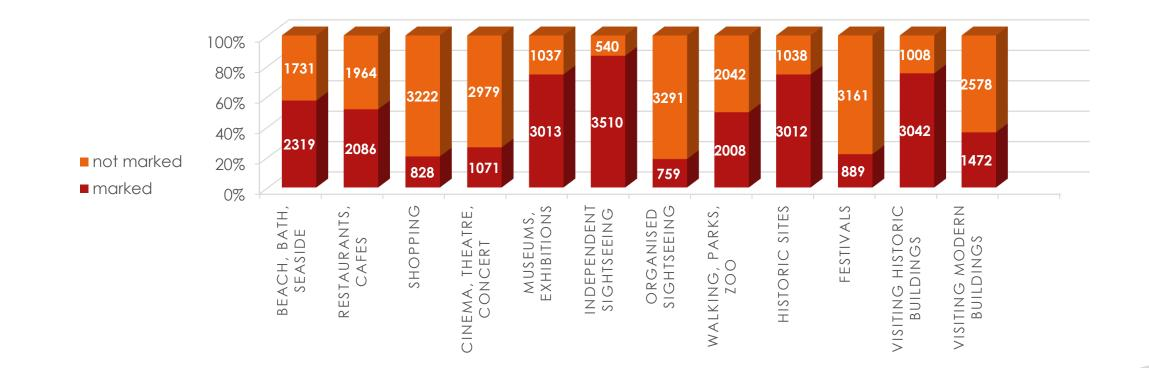
4050 people, broken down by language of fill

How often do you spend your spare time in a place other than where you live – in another town or another country?

	HU	RO	AT	SK	HR	EN	FULL SAMPLE
At least once a year	427	139	45	49	111	7	778
At least every six months	342	178	47	53	117	10	747
3-4 times annually	594	164	65	89	204	22	1138
5 or more times annually	563	186	27	132	184	21	1113
l cannot travel every year	166	37	13	11	35	1	263
I do not wish to answer	6	1	2	1	1	0	11
SUMMA	2098	705	199	335	652	61	4050

How often do you spend your spare time in a place other than where you live – in another town or another country?

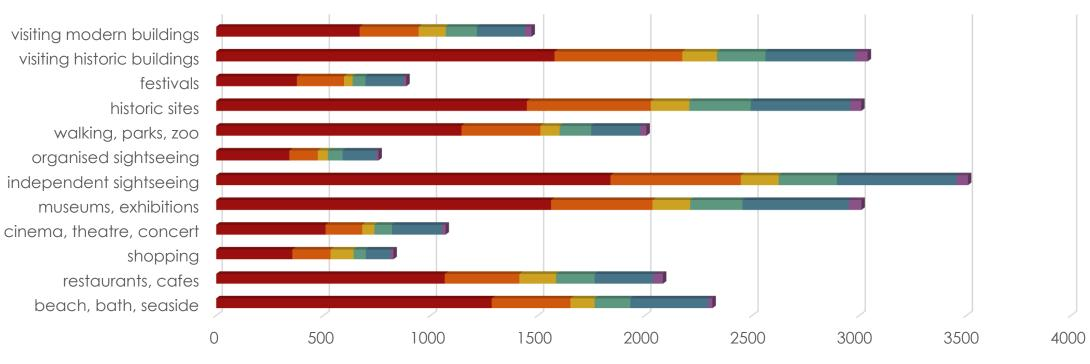
	HU	RO	AT	SK	HR	EN	FULL SAMPLE
At least once a year	20,35%	19,72%	22,61%	14,63%	17,02%	11,48%	19,21%
At least every six months	16,30%	25,25%	23,62%	15,82%	17,94%	16,39%	18,44%
3-4 times annually	28,31%	23,26%	32,66%	26,57%	31,29%	36,07%	28,10%
5 or more times annually	26,84%	26,38%	13,57%	39,40%	28,22%	34,43%	27,48%
l cannot travel every year	7,91%	5,25%	6,53%	3,28%	5,37%	1,64%	6,49%
I do not wish to answer	0,29%	0,14%	1,01%	0,30%	0,15%	0,00%	0,27%
SUMMA	100,00%	100,00%	100,00%	100,00%	100,00%	100,00%	100,00%



What kinds of activities do you like to do on holiday?

What kinds of activities do you like to do on holiday?





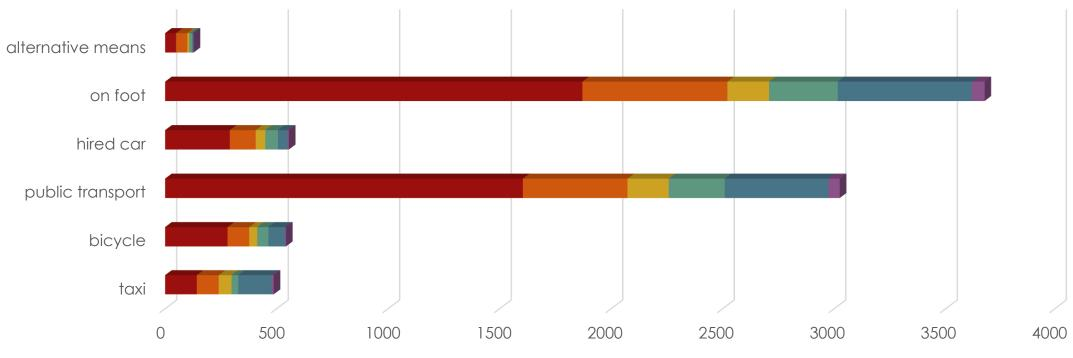
How do you like to travel in a city when you are on holiday?

(multiple answers can be given)



How do you like to travel in a city when you are on holiday?

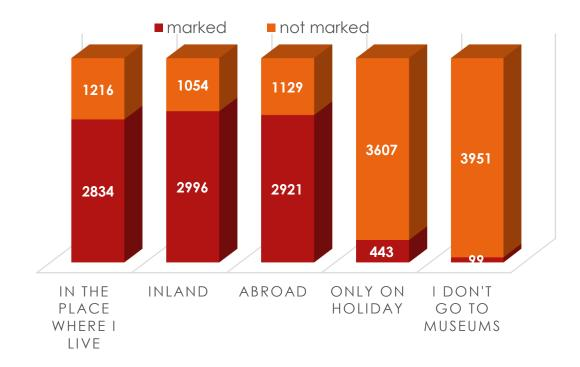




Which of these apply to you?

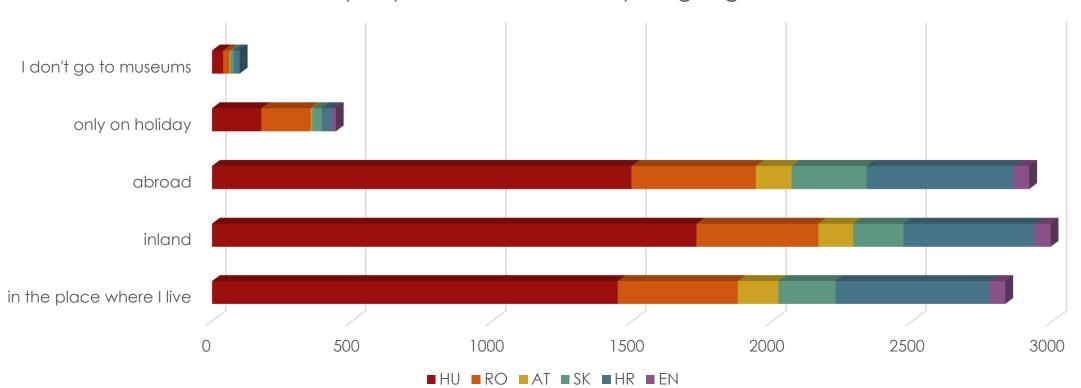
Where do you usually go to museum?

(multiple answers can be given)



Which of these apply to you? Where do you usually go to museum?

(multiple answers can be given)

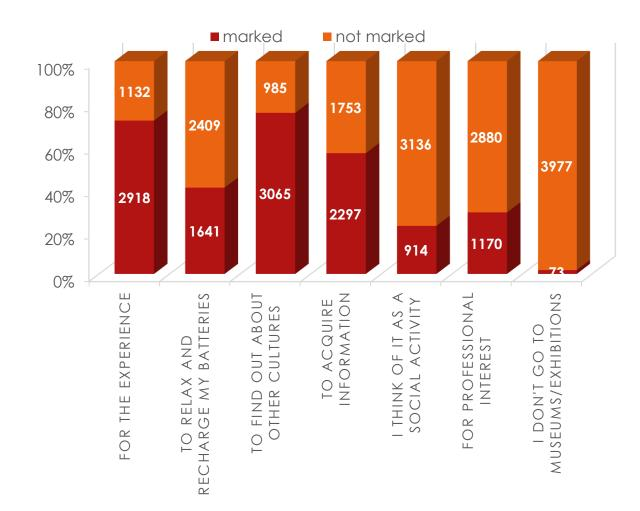


4050 people, broken down by language of fill

Which of these apply to you?

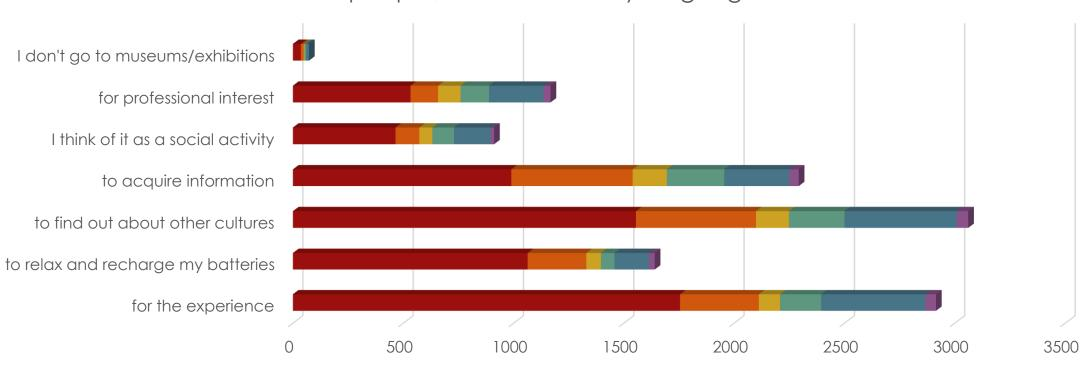
Why do you go to museums?

(multiple answers can be given)



Which of these apply to you? Why do you go to museums?

(multiple answers can be given)



4050 people, broken down by language of fill

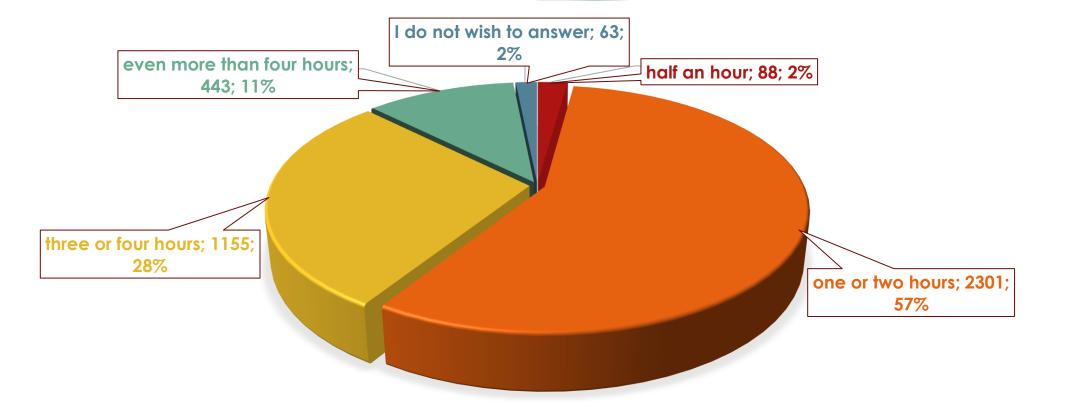
Which of these apply to you?

Why do you go to museums?

(multiple answers can be given)

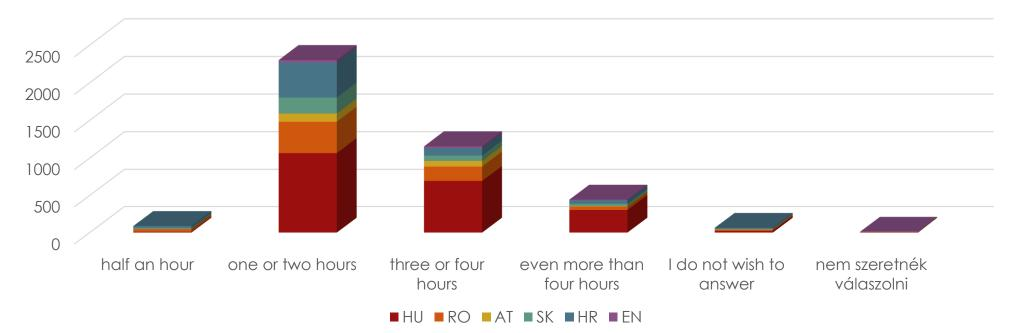
	HU	RO	AT	SK	HR	EN	FULL SAMPLE
Experience	83,65%	50,64%	48,24%	55,52%	72,55%	78,69%	71,98%
Relax	50,71%	37,73%	33,17%	18,51%	23,93%	42,62%	40,49%
Other cultures	74,12%	77,16%	74,87%	75,22%	78,07%	85,25%	75,58%
Information	47,19%	78,01%	77,89%	77,61%	45,40%	68,85%	56,62%
Social activity	22,16%	15,32%	29,65%	29,25%	25,61%	24,59%	22,52%
Professional interest	25,41%	17,73%	51,26%	38,51%	37,88%	52,46%	28,84%
l don't go to museums	1,72%	1,84%	2,01%	2,09%	1,99%	0,00%	1,80%
SUMMA	2098	705	199	335	652	61	4050

How much time do you like to spend in the exhibitions during your visit to a museum?



How much time do you like to spend in the exhibitions during your visit to a museum?

4050 people, broken down by language of fill

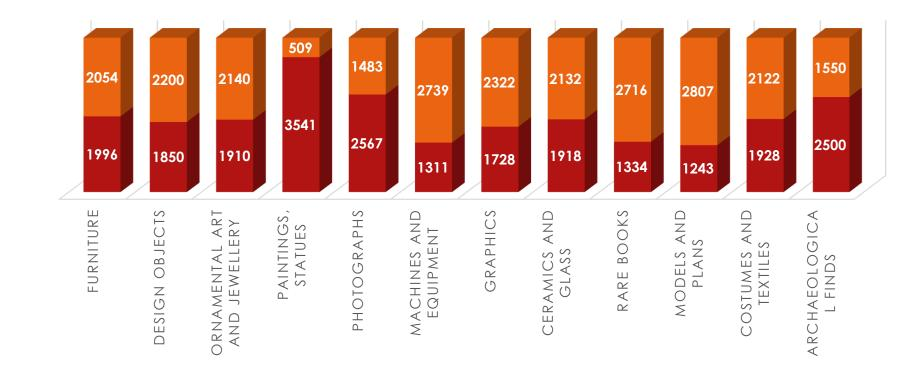


How much time do you like to spend in the exhibitions during your visit to a museum?

	HU	RO	AT	SK	HR	EN	FULL SAMPLE
Half an hour	11	36	1	15	25	0	88
1-2 hours	1065	417	110	213	465	31	2301
3-4 hours	695	191	76	71	100	22	1155
Even more than 4 hours	304	46	7	29	49	8	443
l do not wish to answer	23	15	5	7	13	0	63
SUMMA	2098	705	199	335	652	61	4050

How much time do you like to spend in the exhibitions during your visit to a museum?

	HU	RO	AT	SK	HR	EN	FULL SAMPLE
Half an hour	0,52%	5,11%	0,5%	4,48%	3,83%	0%	2,17%
1-2 hours	50,76%	59,15%	55,28%	63,58%	71,32%	50,82%	56,81%
3-4 hours	33,13%	27,09%	38,19%	21,19%	15,34%	36,07%	28,52%
Even more than 4 hours	14,49%	6,52%	3,52%	8,66%	7,52%	13,11%	10, 94 %
I do not wish to answer	1,1%	2,13%	2,51%	2,09%	1,99%	0%	1,56%
SUMMA	100% 2098	100% 705	100% 199	100% 335	100% 652	100% 61	100% 4050

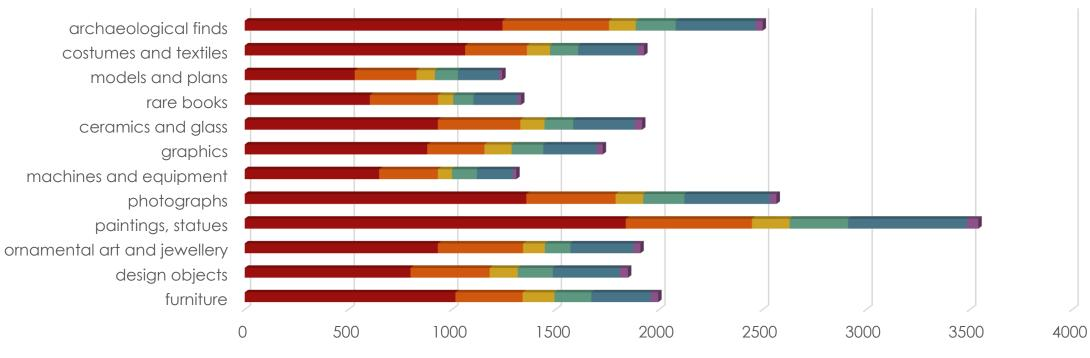


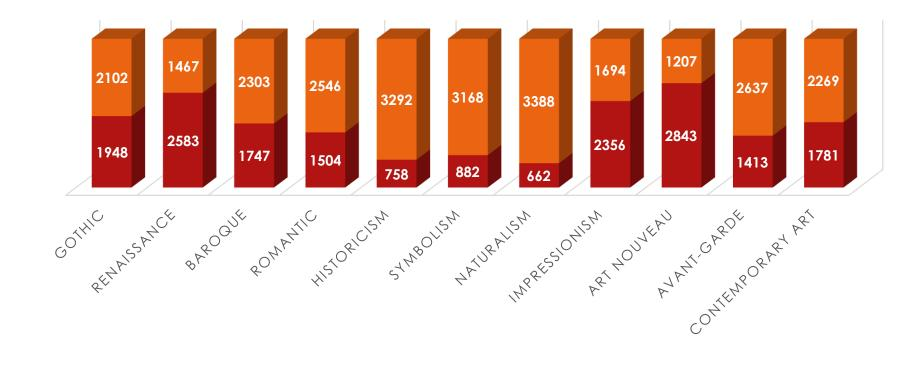
not markedmarked

What kind of exhibits do you most like to look at in museums? (multiple answers can be given)

What kind of exhibits do you most like to look at in museums? (multiple answers can be given)







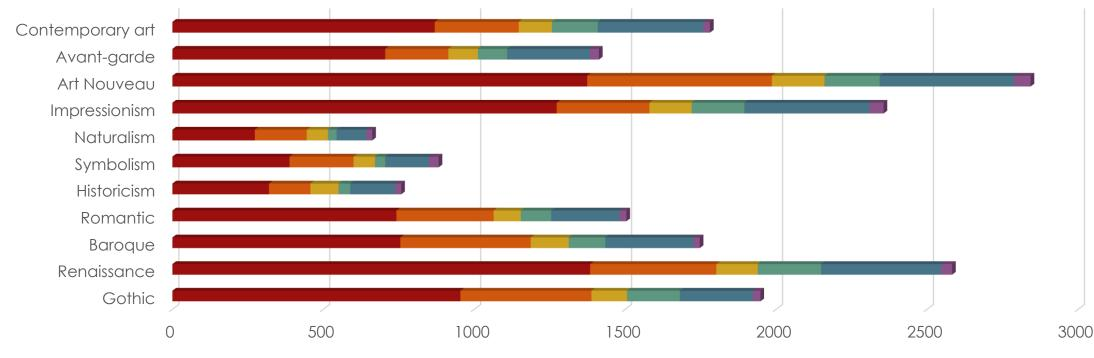
not markedmarked

What style epochs do you have an affinity for?

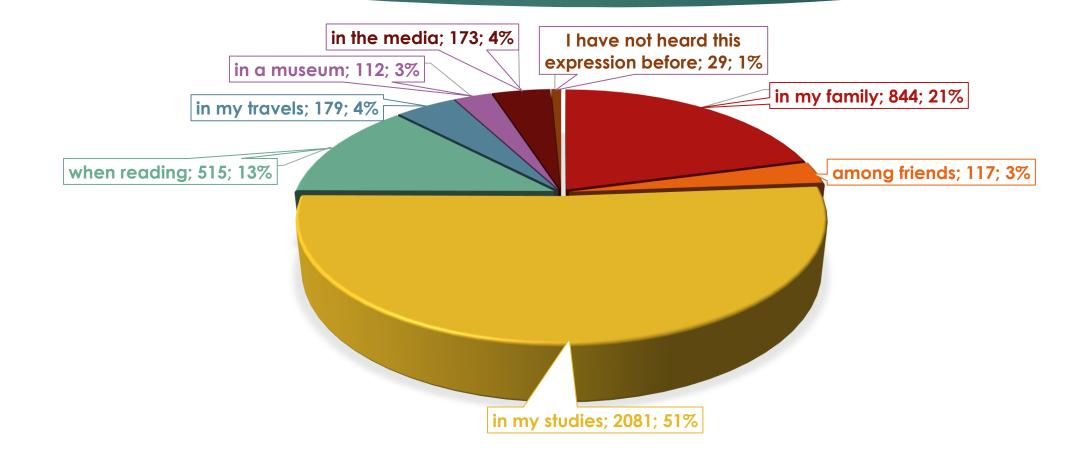
What style epochs do you have an affinity for?

(multiple answers can be given)



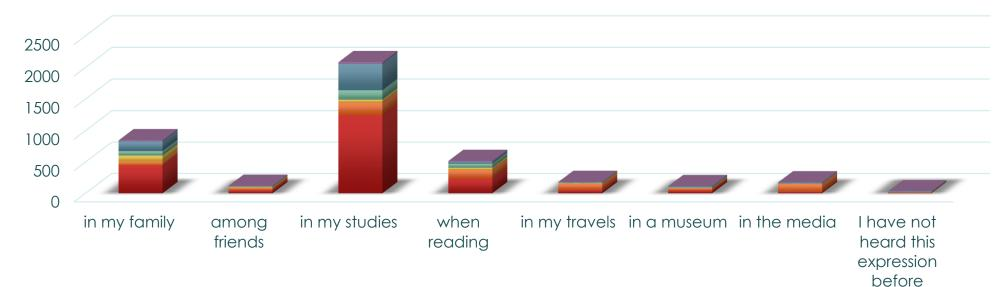


Please recall where you first heard the expression "Art Nouveau"?



Please recall where you first heard the expression "Art Nouveau"?

4050 people, broken down by language of fill



Please recall where you first heard the expression "Art Nouveau"?

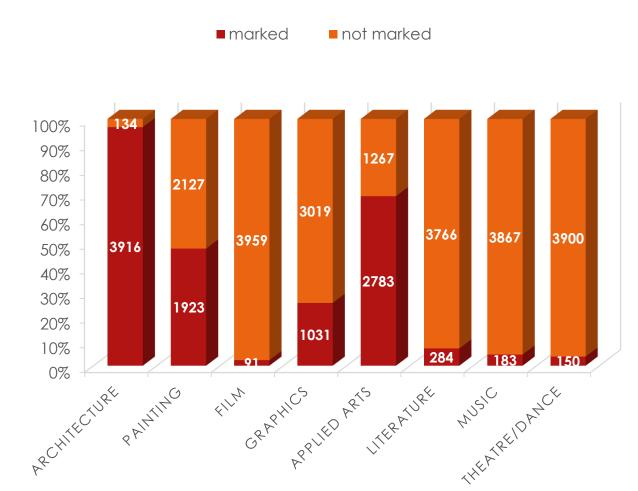
	HU	RO	AT	SK	HR	EN	FULL SAMPLE
In my family	440	68	95	69	158	14	844
Among friends	45	43	10	9	7	3	117
In my studies	1245	198	45	150	422	21	2081
When reading	238	134	35	65	33	10	515
In my travels	53	98	8	8	5	7	179
In a museum	43	36	4	14	12	3	112
In the media	25	122	2	12	9	3	173
I haven't heard this expression before	9	6	0	8	6	0	29
SUMMA	2098	705	199	335	652	61	4050

Please recall where you first heard the expression "Art Nouveau"?

	HU	RO	AT	SK	HR	EN	FULL SAMPLE
In my family	20,97%	9,65%	47,74%	20,6%	24,23%	22,95%	20,84%
Among friends	2,14%	6,1%	5,03%	2,69%	1,07%	4,92%	2,89%
In my studies	59,34%	28,09%	22,61%	44,78%	64,72%	34,43%	51,38%
When reading	11,34%	19,01%	17,59%	19,4%	5,06%	16,39%	12,72%
In my travels	2,53%	13,9%	4,02%	2,39%	0,77%	11,48%	4,42%
In a museum	2,05%	5,11%	2,01%	4,18%	1,84%	4,92%	2,77%
In the media	1,19%	17,3%	1,01%	3,58%	1,38%	4,92%	4,27%
I haven't heard this expression before		0,85%	0%	2,39%	0,92%	0%	0,72%
SUMMA	100% 2098	100% 705	100% 199	100% 335	100% 652	100% 61	100% = 4050

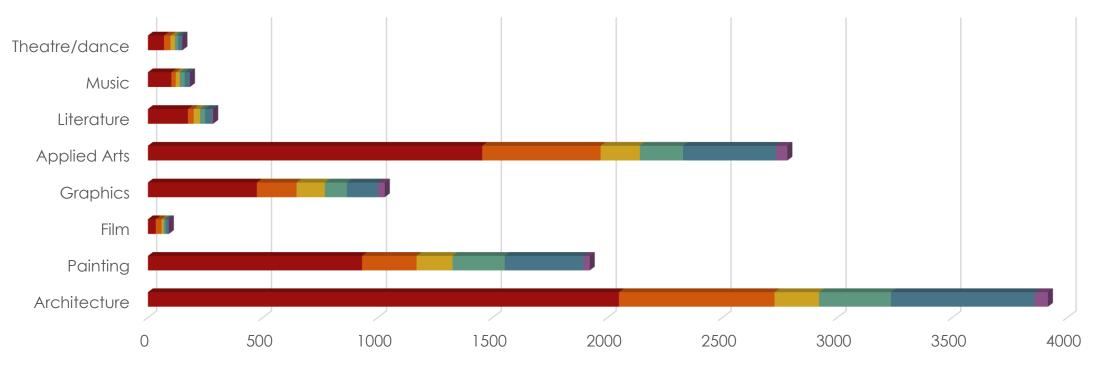
Where do you think Art Nouveau motifs appear most prominently?

(multiple answers can be given)



Where do you think Art Nouveau motifs appear most prominently?

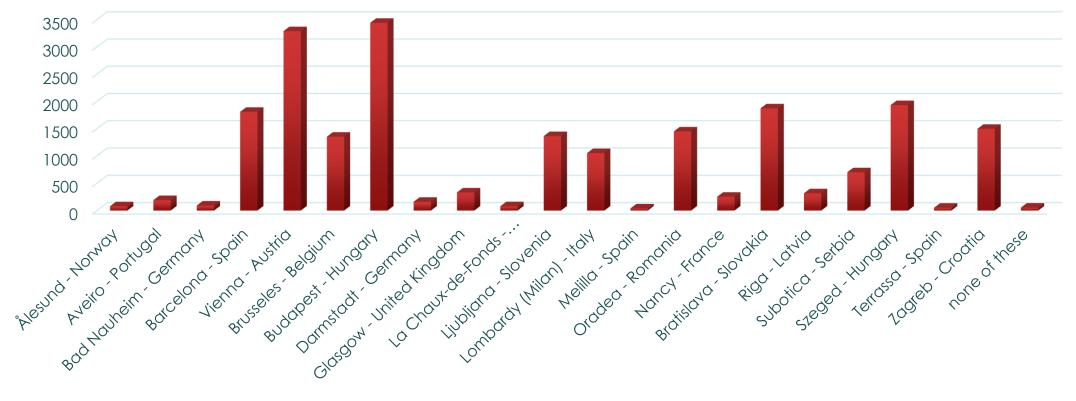




■HU ■RO ■AT ■SK ■HR ■EN

Many cities can be proud of its Art Nouveau heritage. Which of these cities have you visited?

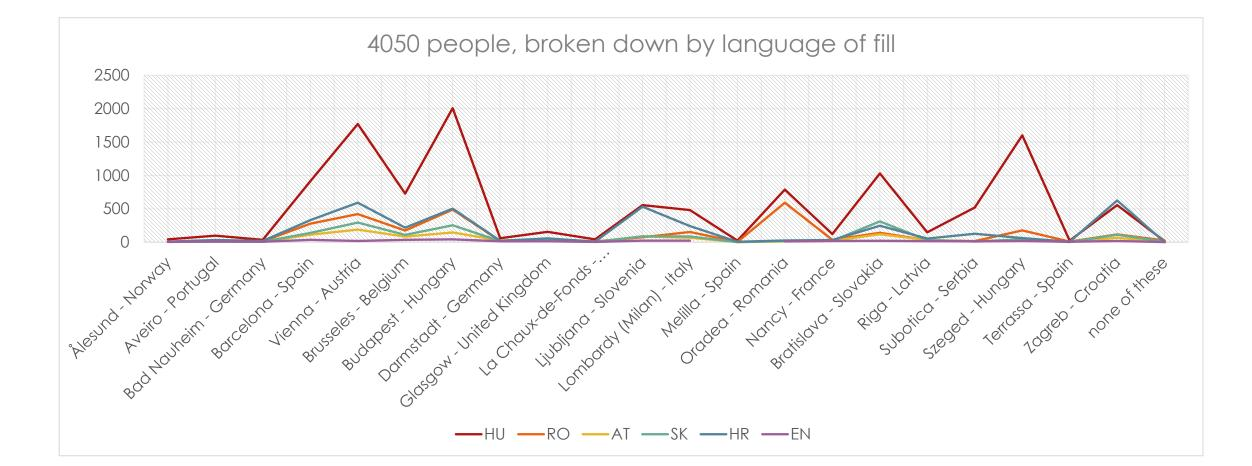
(multiple answers can be given)



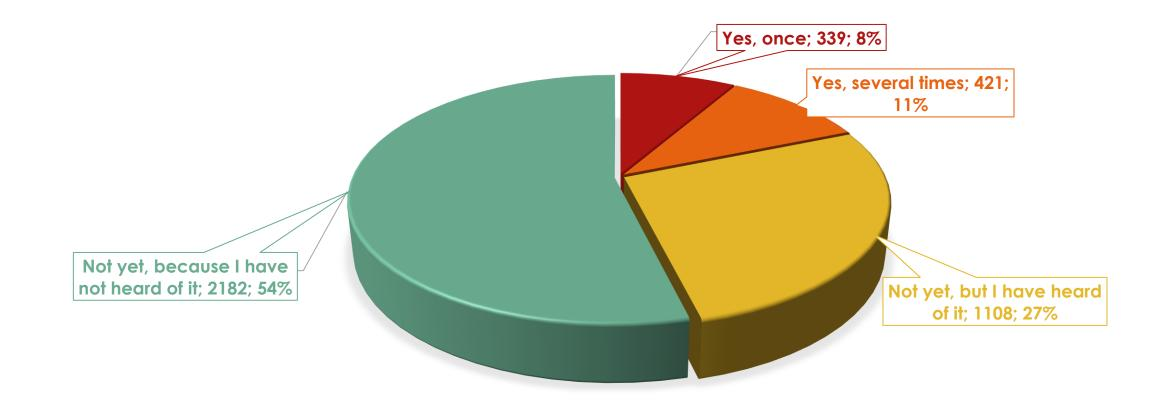
marked

Many cities can be proud of its Art Nouveau heritage. Which of these cities have you visited?

(multiple answers can be given)

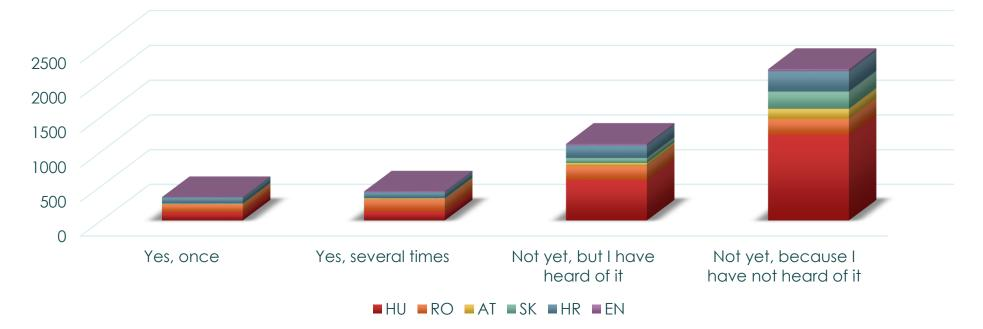


World Art Nouveau Day has been held on 10 June every year since 2013. Have you ever visited a World Art Nouveau Day event?



World Art Nouveau Day has been held on 10 June every year since 2013. Have you ever visited a World Art Nouveau Day event?

4050 people, broken down by language of fill

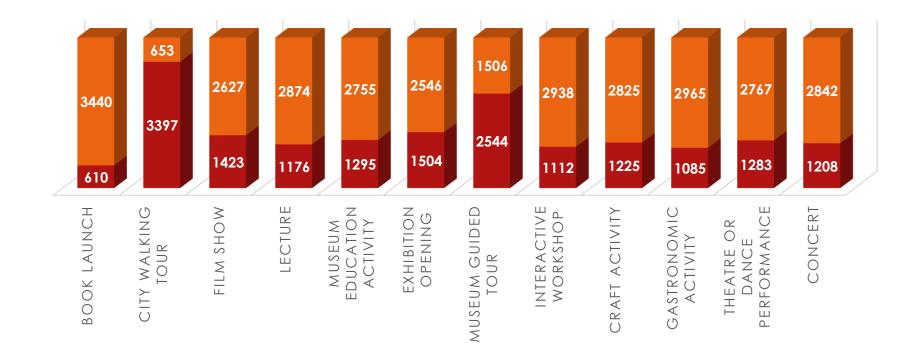


World Art Nouveau Day has been held on 10 June every year since 2013. Have you ever visited a World Art Nouveau Day event?

	HU	RO	AT	SK	HR	EN	FULL SAMPLE
Yes, once	123	112	3	9	87	5	339
Yes, several times	138	169	10	6	88	10	421
Not yet, but I have heard of it	592	201	41	72	183	19	1108
Not yet, because I have not heard of it	1245	223	145	248	294	27	2182
SUMMA	2098	705	199	335	652	61	4050

World Art Nouveau Day has been held on 10 June every year since 2013. Have you ever visited a World Art Nouveau Day event?

	HU	RO	AT	SK	HR	EN	FULL SAMPLE
Yes, once	5,86%	15,89%	1,51%	2,69%	13,34%	8,2%	8,37%
Yes, several times	6,58%	23,97%	5 <i>,</i> 03%	1,79%	13,5%	16,39%	10, 4 %
Not yet, but I have heard of it	28,22%	28,51%	20,6%	21,49%	28,07%	31,15%	27,36%
Not yet, because I have not heard of it	59,34%	31,63%	72,86%	74,03%	45,09%	44,26%	53,88%
SUMMA	100% 2098	100% 705	100% 199	100% 335	100% 652	100% 61	100% = 4050



not markedmarked

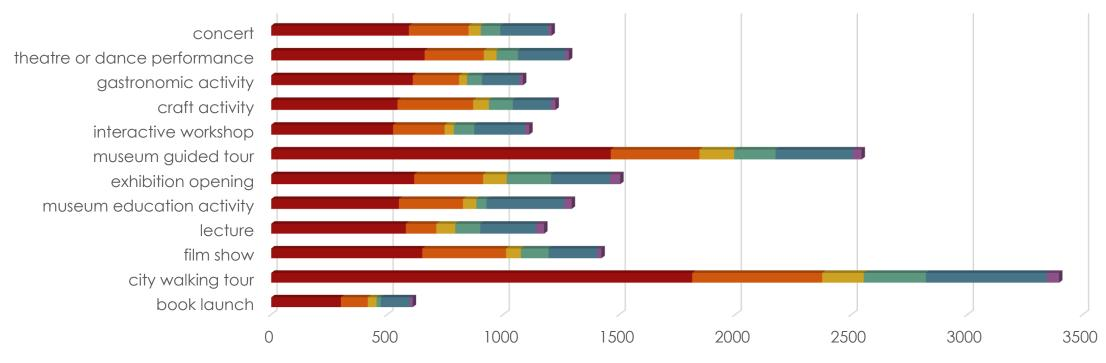
What kind of World Art Nouveau Day events would you be interested in attending?

(multiple answers can be given)

What kind of World Art Nouveau Day events would you be interested in attending?

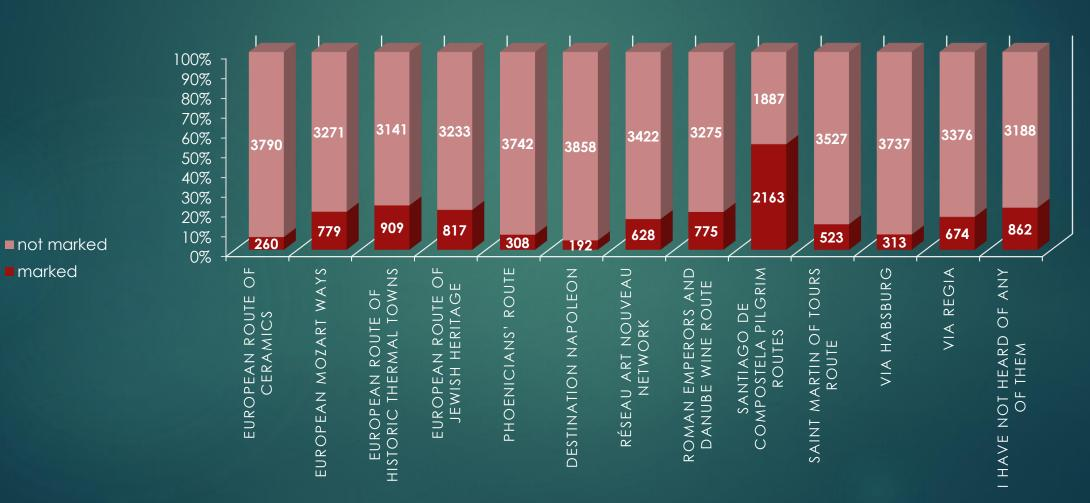
(multiple answers can be given)

4050 people, broken down by language of fill



■HU ■RO ■AT ■SK ■HR ■EN

What European cultural routes have you heard of? (multiple answers can be given)



marked

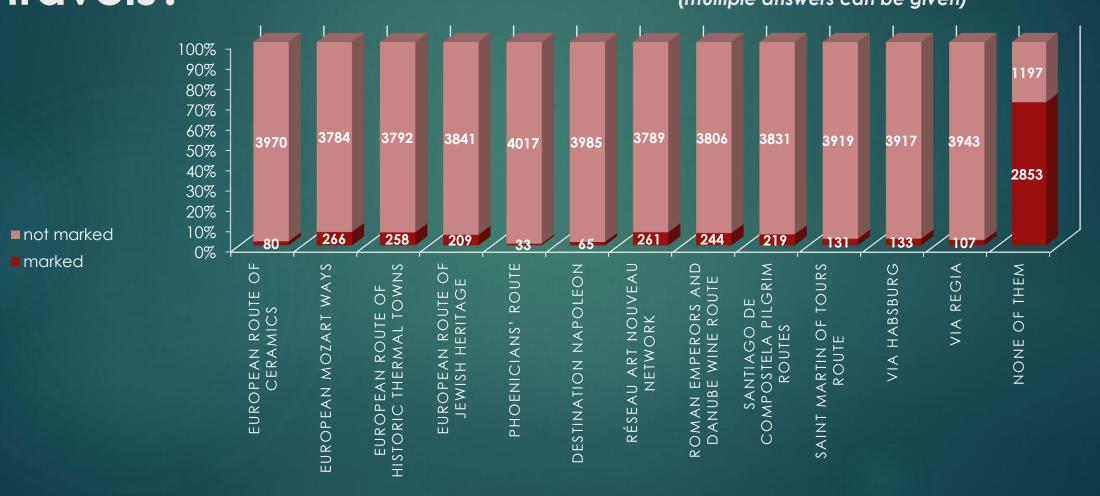
What European cultural routes have you heard of? (multiple answers can be given)

500 1000 1500 2000 2500 0 European Route of Ceramics European Mozart Ways European Route of Historic Thermal Towns European Route of Jewish Heritage Phoenicians' Route Destination Napoleon Réseau Art Nouveau Network Roman Emperors and Danube Wine Route Santiago de Compostela Pilgrim Routes Saint Martin of Tours Route Via Habsburg Via Regia I have not heard of any of them

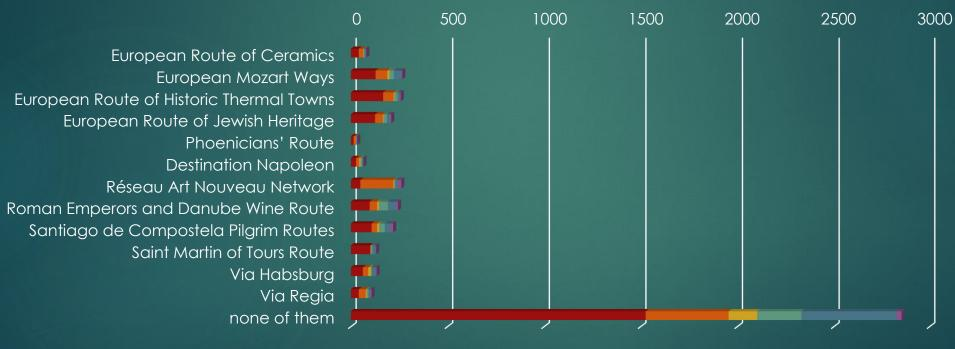
4050 people, broken down by language of fill

■HU ■RO ■AT ■SK ■HR ■EN

What European cultural routes have you consciously touched on during your travels?



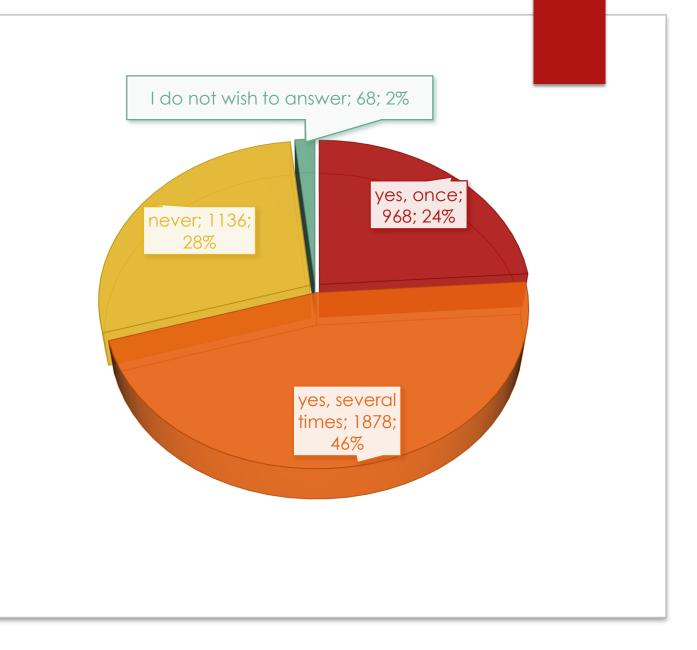
What European cultural routes have you consciously touched on during your travels?



4050 people, broken down by language of fill

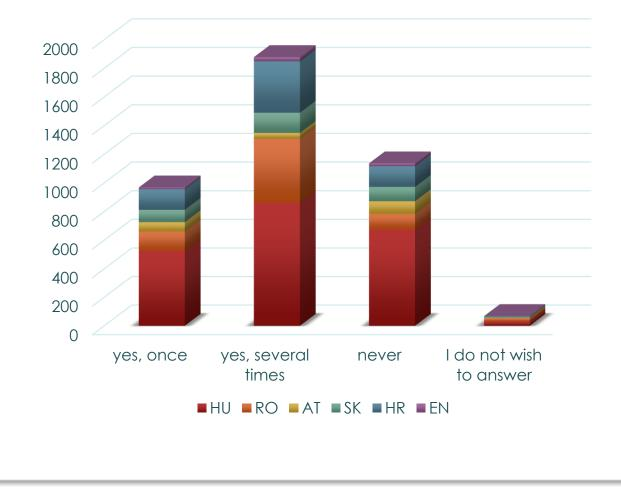
■HU ■RO ■AT ■SK ■HR ■EN

Have you left your place of residence for leisure purposes since the start of the coronavirus epidemic?



Have you left your place of residence for leisure purposes since the start of the coronavirus epidemic?

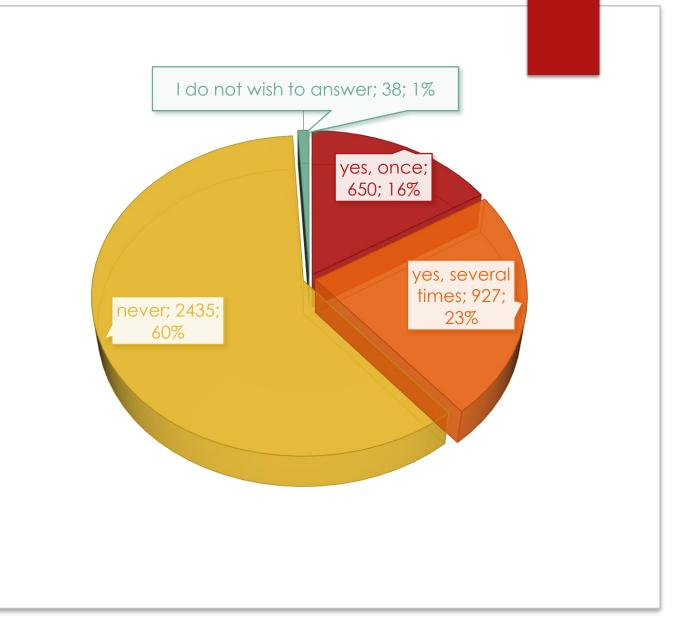
4050 people, broken down by language of fill



Have you left your place of residence for leisure purposes since the start of the coronavirus epidemic?

	HU	RO	AT	SK	HR	EN	FULL SAMPLE
Yes, once	528	132	66	86	144	12	968
	25,17%	18,72%	33,17%	25,67%	22,09%	19,67%	23,9%
Yes, several times	865 41,23%	443 62,84%	41 20,6%	141 42,09%	359 55,06%	29 47,54%	1878 46,37%
Never	675	108	89	100	145	19	1136
	32,17%	15,32%	44,72%	29,85%	22,24%	31,15%	28,05%
l do not wish to answer	30 1,43%	22 3,12%	3 1,51%	8 2,39%	4 0,61%	1 1,64%	68 1,68%
SUMMA	2098	705	199	335	652	61	4050
	100%	100%	100%	100%	100%	100%	100%

Have you been to a cinema/ concert/ theatre since the start of the coronavirus epidemic?



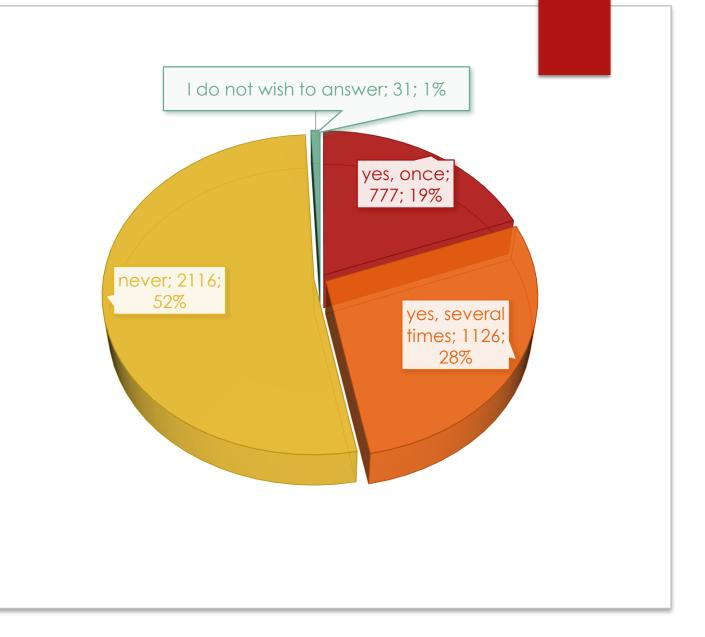
Have you been to a cinema/ concert/ theatre since the start of the coronavirus epidemic?

4050 people, broken down by language of fill 2500 2000 1500 1000 500 I do not wish ves, several yes, once never times to answer ■HU ■RO ■AT ■SK ■HR ■EN

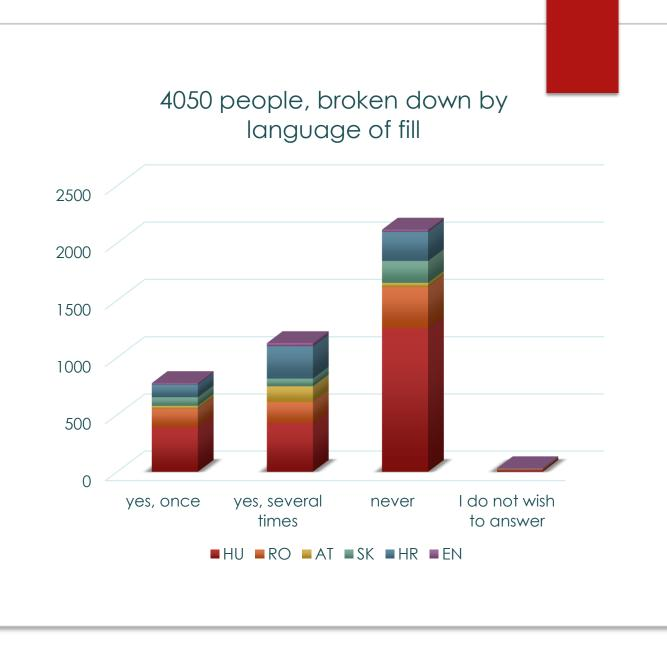
Have you been to a cinema/ concert/ theatre since the start of the coronavirus epidemic?

	HU	RO	AT	SK	HR	EN	FULL SAMPLE
Yes, once	352	98	38	67	92	3	650
	16,78%	13,9%	19,1%	20%	14,11%	4,92%	16,05%
Yes, several times	468 22,31%	105 14,89%	53 26,63%	36 10,75%	251 38,5%	14 22,95%	927 22,89%
Never	1257	492	107	231	305	43	2435
	59,91%	69,79%	53,77%	68,96%	46,78%	70,49%	60,12%
l do not wish to answer	21 1%	10 1,42%	1 0,5%	1 0,3%	4 0,68%	1 1,64%	38 0,94%
SUMMA	2098	705	199	335	652	61	4050
	100%	100%	100%	100%	100%	100%	100%

Have you been to a museum since the start of the coronavirus epidemic?



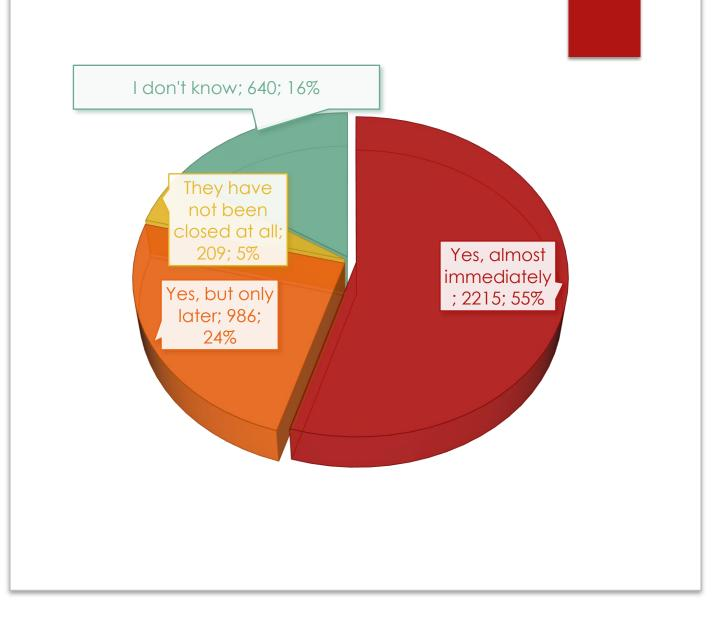
Have you been to a museum since the start of the coronavirus epidemic?



Have you been to a museum since the start of the coronavirus epidemic?

	HU	RO	AT	SK	HR	EN	FULL SAMPLE
Yes, once	393	159	26	75	111	13	777
	18,73%	22,55%	13,07%	22,39%	17,02%	21,31%	19,19%
Yes, several times	428 20,4%	185 26,24%	136 68,34%	67 20%	282 43,25%	28 45,9%	1126 27,8%
Never	1260	355	36	192	254	19	2116
	60,06%	50,35%	18,09%	57,31%	38,96%	31,15%	52,25%
l do not wish to answer	17 0,85%	6 0,85%	1 0,5%	1 0,3%	5 0,77%	1 1,64%	31 0,77%
SUMMA	2098	705	199	335	652	61	4050
	100%	100%	100%	100%	100%	100%	100%

Were the museums where you live closed when the epidemic began?

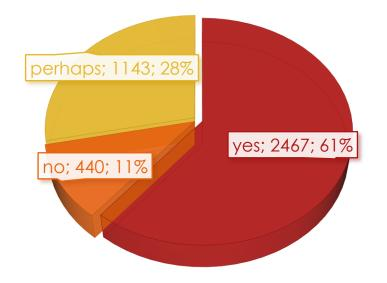


Were the museums where you live closed when the epidemic began?

4050 people, broken down by language of fill 2500 2000 1500 1000 500 \cap Yes, almost Yes, but only They have I don't know immediately not been later closed at all ■HU ■RO ■AT ■SK ■HR ■EN

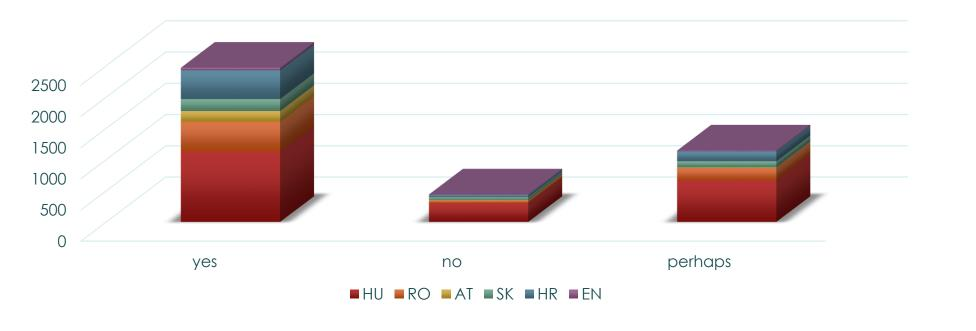
Were the museums where you live closed when the epidemic began?

	HU	RO	AT	SK	HR	EN	FULL SAMPLE
Yes, almost	1219	413	162	178	201	42	2215
immediately	58,1%	58,58%	81,41%	53,13%	30,83%	68,85%	54,69%
Yes, but only	574	117	29	88	161	17	986
later	27,36%	16,6%	14,57%	26,27%	24,69%	27,87%	24,35%
They have not been closed at all	10 0,48%	17 2,41%	2 1,01%	0 0%	180 27,61%	0 0%	209 5,16%
I don't know	295	158	6	69	110	2	640
	14,06%	22,41%	3,02%	20,6%	16,87%	3,28%	15,8%
SUMMA	2098	705	199	335	652	61	4050
	100%	100%	100%	100%	100%	100%	100%
	100/0	100/0	100/0	100/0	100/0	100/0	



When the museums were reopened in the period between the two waves of the epidemic, do you think they were safe to visit?

4050 people, broken down by language of fill



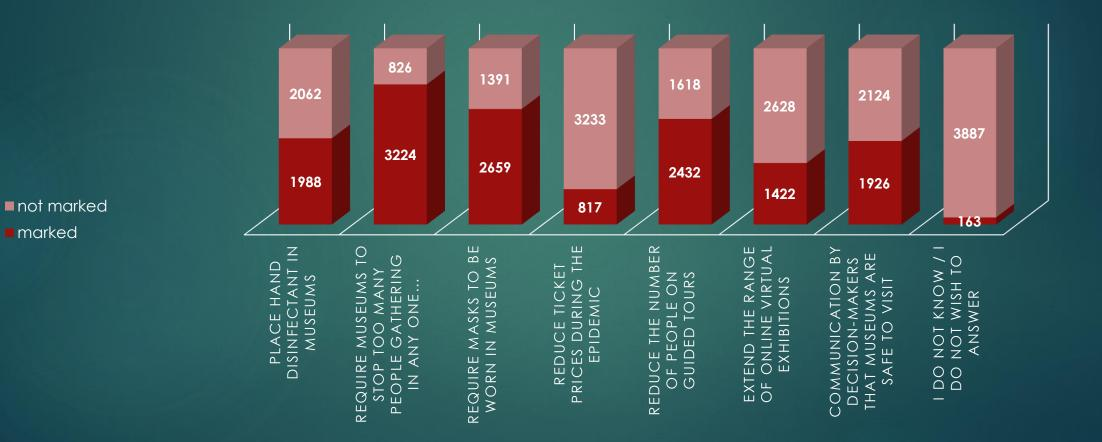
When the museums were reopened in the period between the two waves of the epidemic, do you think they were safe to visit?

	HU	RO	AT	SK	HR	EN	FULL SAMPLE
Vac	1132	470	173	192	460	40	2467
Yes	53,96%	66,67%	86,93%	57,31%	70,55%	66,57%	60,91%
Ne	298	44	10	45	34	9	440
No	14,2%	6,24%	5,03%	13,43%	5,21%	14,75%	10,86%
Dorbonc	668	191	16	98	158	12	1143
Perhaps	31,84%	27,09%	8,04%	29,25%	24,23%	19,67%	28,22%
	2098	705	199	335	652	61	4050
SUMMA	100%	100%	100%	100%	100%	100%	100%

When the museums were reopened in the period between the two waves of the epidemic, do you think they were safe to visit?

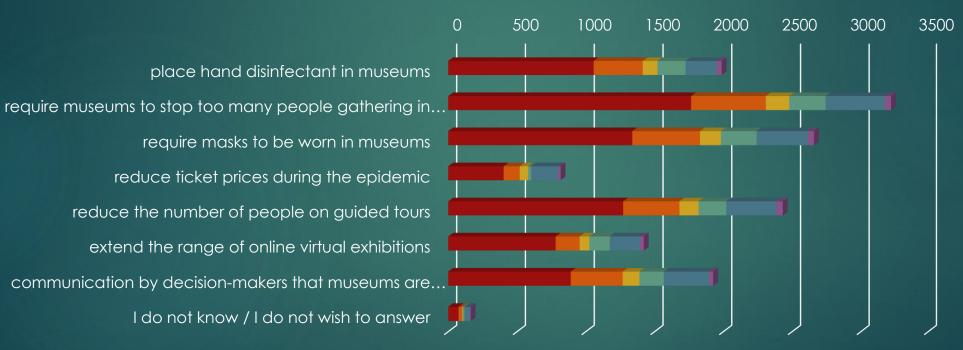
What do you think should be done to make people willing to visit museums again?

(multiple answers can be given)



What do you think should be done to make people willing to visit museums again?

(multiple answers can be given)



4050 people, broken down by language of fill

■HU ■RO ■AT ■SK ■HR ■EN

How do you decide whether museums are safe to visit again, and whose opinion do you trust?

(multiple answers can be given)



not markedmarked

How do you decide whether museums are safe to visit again, and whose opinion do you trust?

(multiple answers can be given)

if the museum is open, I assume that safety has been... I ask the museum by phone or message before visiting I follow the museums' announcements on their websites I follow decision makers' announcements in the press I ask my acquaintances about their recent experiences I read on internet forums about the experiences of people.... I do not wish to answer

4050 people, broken down by language of fill

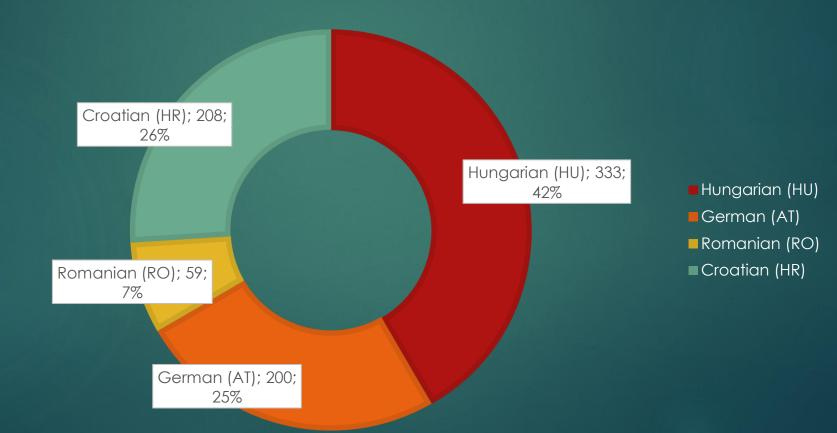
HU RO AT SK HR EN

ON-SITE INTERVIEW OF 800 PEOPLE

JUNE 2021

Demographic characteristics of on-site research:

by language of fill



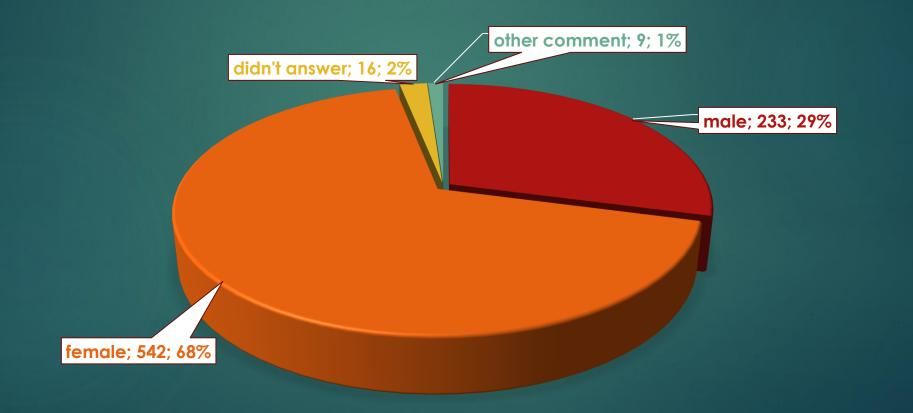
Demographic characteristics of on-site research:

Which country do you live in at present?

Hungary	296
Croatia	203
Austria	188
Romania	75
didn't answer	21
Germany	9
USA	2
United Kingdom, China, Japan, Norway, Ukraine, Spain	1-1

Demographic characteristics of on-site research:

by gender



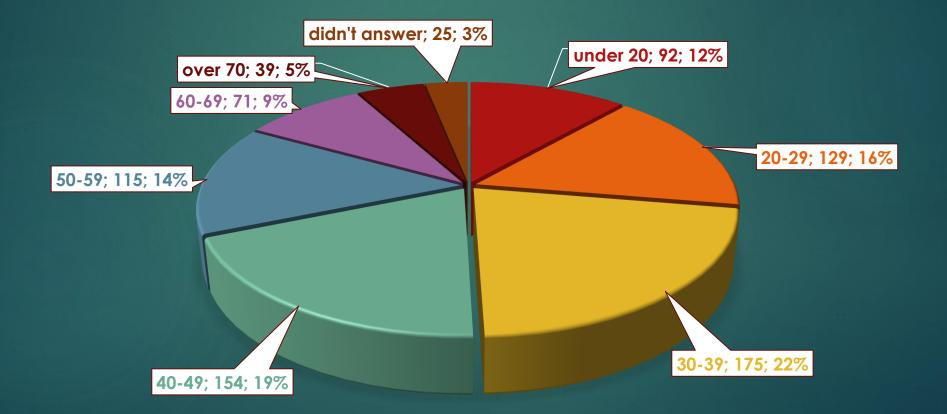
Demographic characteristics of on-site research:

by gender

	HU	RO	AT	HR	FULL SAMPLE
Male	24,32%	42,37%	25,50%	36,54%	29,13%
Female	73,27%	55,93%	68,50%	61,54%	67,75%
Didn't answer	2,40%	1,69%	3,00%	0,48%	2,00%
Other comment			3,00%	1,44%	1,13%
SUMMA	100,00% 333	100,00% 59	100,00% 200	100,00% 208	100,00% 800 person

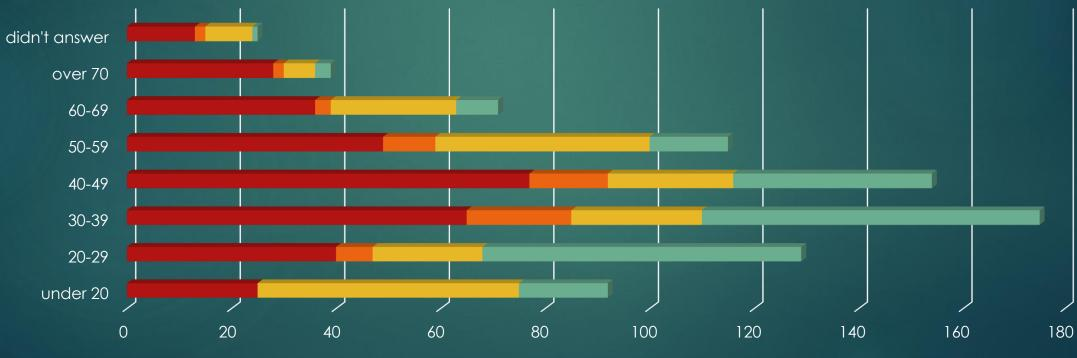
Demographic characteristics of on-site research:

by age



Demographic characteristics of on-site research:

by age



800 people, broken down by language of fill

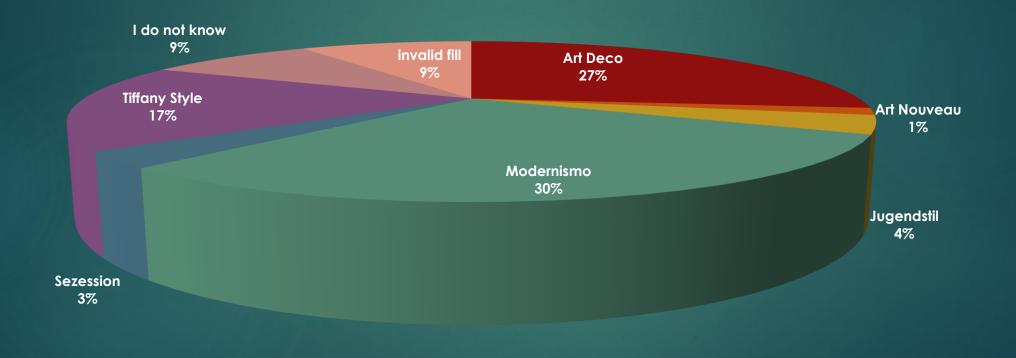
■HU ■RO ■AT ■HR

	HU	RO	AT	HR	FULL SAMPLE
Under 20	7,51%	0,00%	25,00%	8,17%	11, 50%
20-29	12,01%	11,86%	10,50%	29,33%	16,13%
30-39	19,52%	33,90%	12,50%	31,25%	21,88%
40-49	23,12%	25,42%	12,00%	18,27%	1 9,25%
50-59	14,71%	16,95%	20,50%	7,21%	14,38%
60-69	10,81%	5,08%	12,00%	3,85%	8,88%
Over 70	8,41%	3,39%	3,00%	1,44%	4,88%
Didn't answer	3,90%	3,39%	4,50%	0,48%	3,13%
SUMMA	100% 333	100% 59	100% 200	100% 208	100% = 800

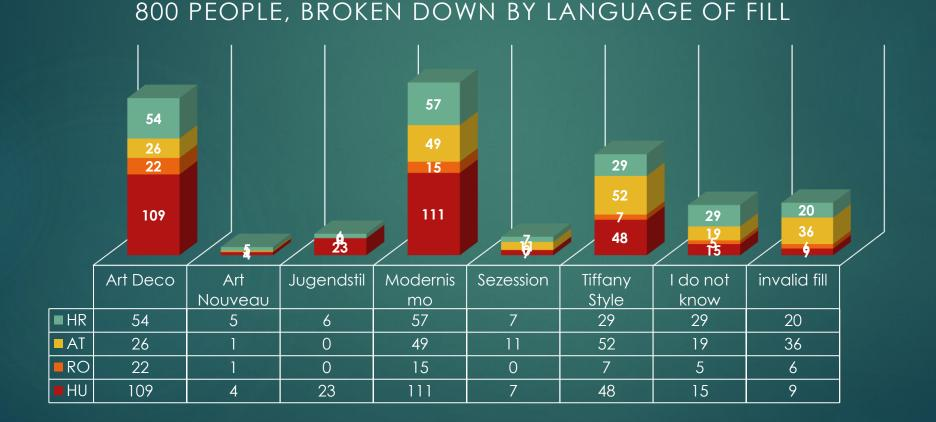
Demographic characteristics of on-site research:

by age

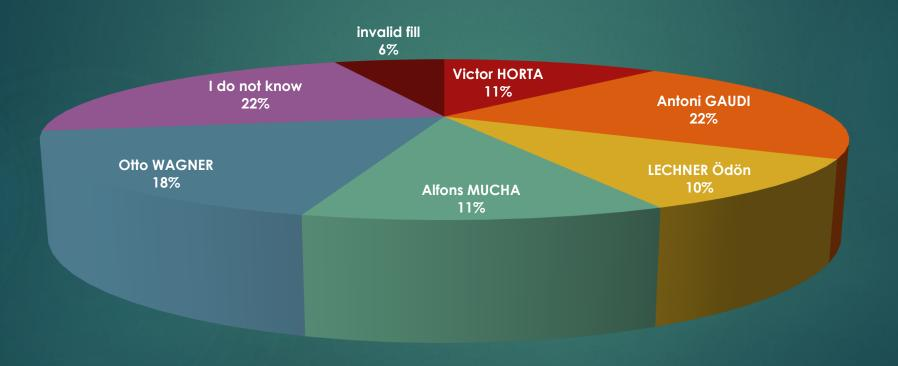
Which expression is the odd one out?



Which expression is the odd one out?

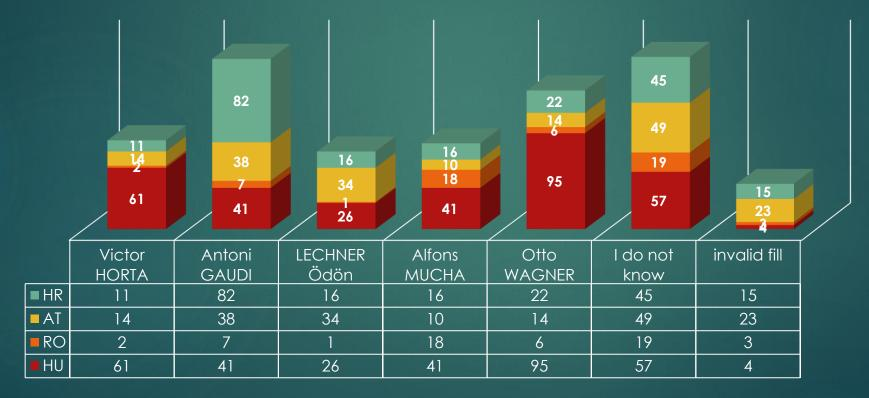


Which person is the odd one out?



Which person is the odd one out?

800 PEOPLE, BROKEN DOWN BY LANGUAGE OF FILL

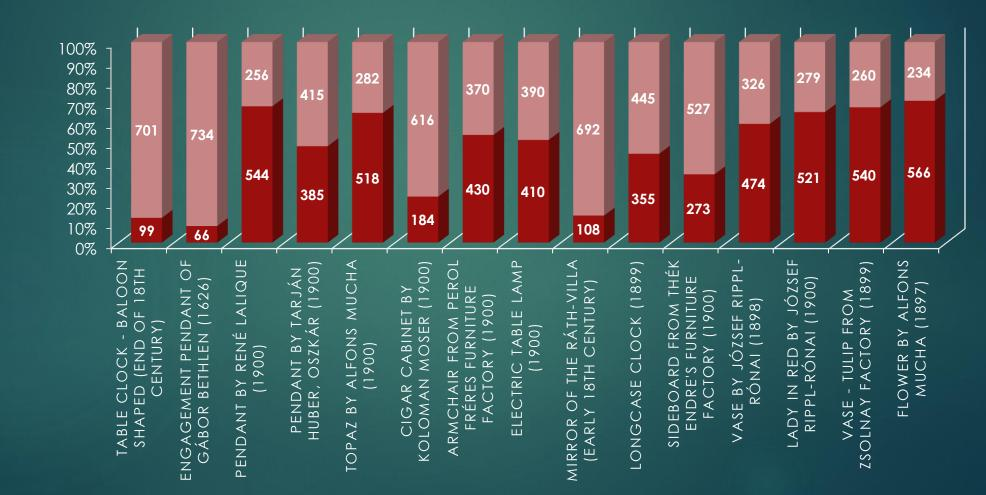


Which of these are pictures of Art Nouveau objects?



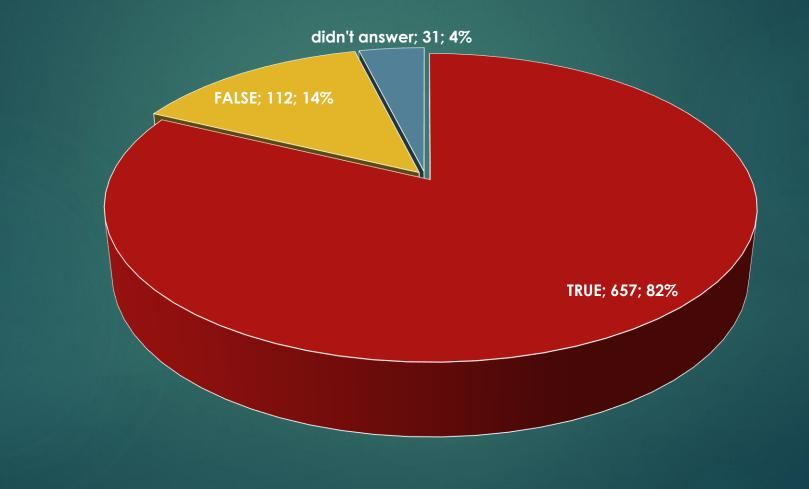
Which of these are pictures of Art Nouveau objects?

Which of these are pictures of Art Nouveau objects?



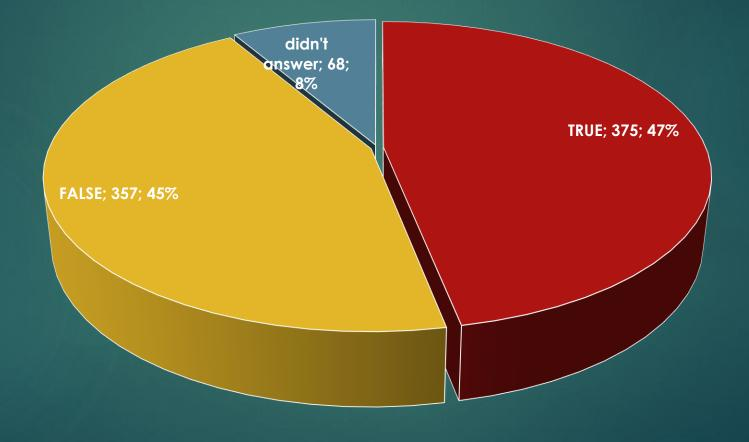
not markedmarked

Art Nouveau emerged in the late 19th century.



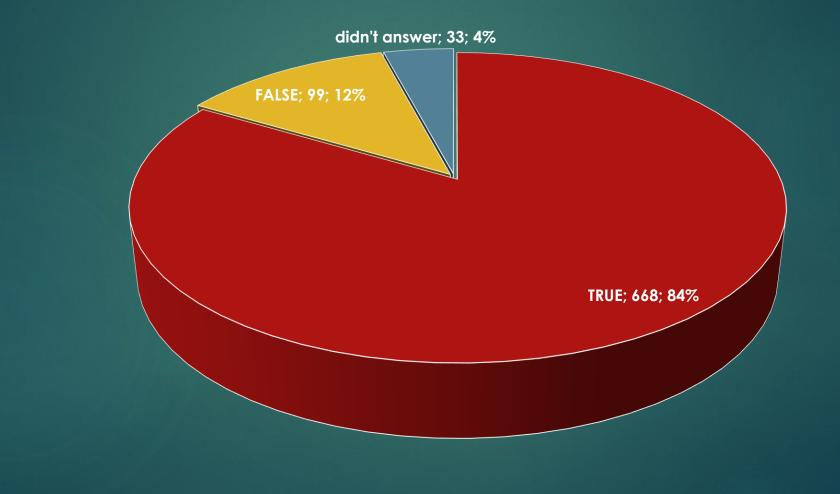


Art Nouveau was a highly feminine style.



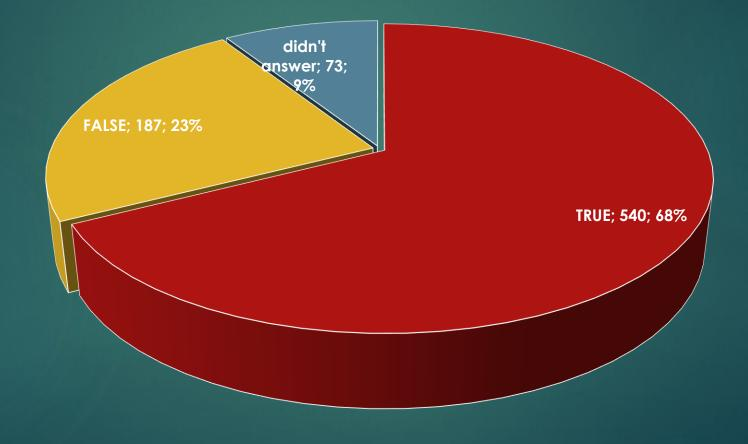


Art Nouveau appeared in various forms throughout Europe and so acquired different names.



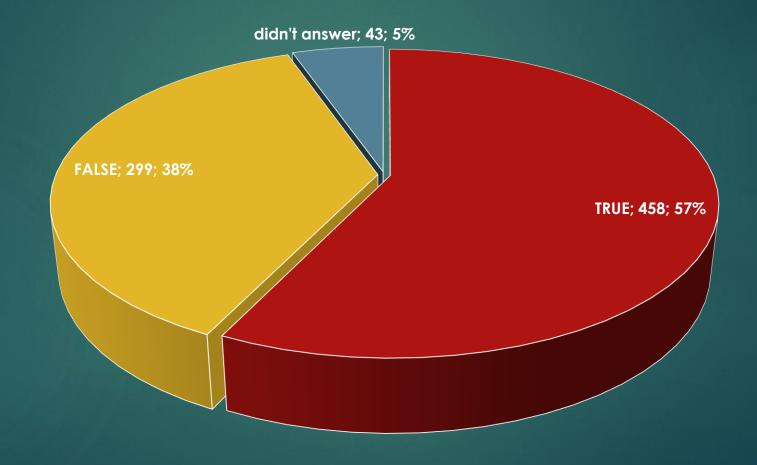


Art Nouveau had two systems of motifs, formally much different but both drawn from nature.



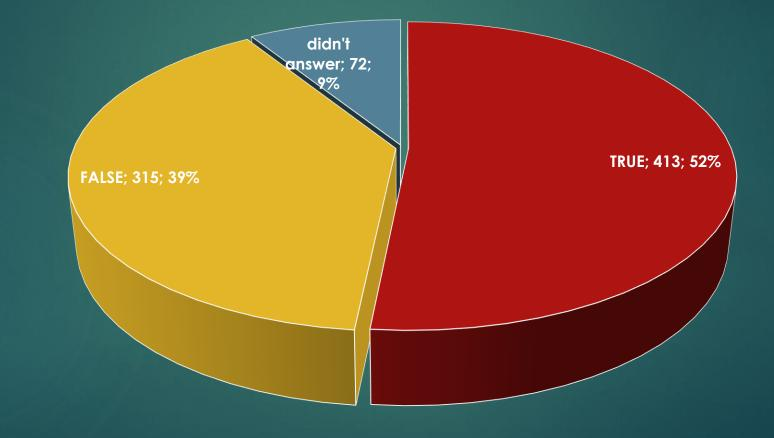


Art Nouveau objects were also decorated with geometric motifs.



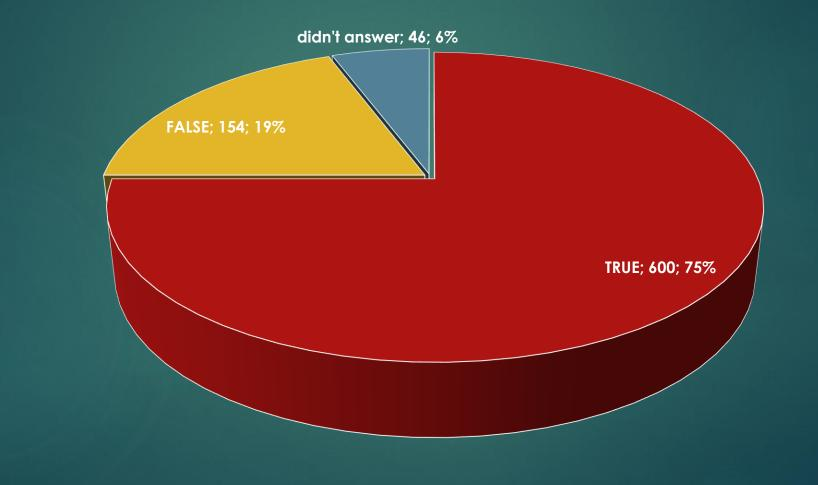


Art Nouveau started in France and spread from there.



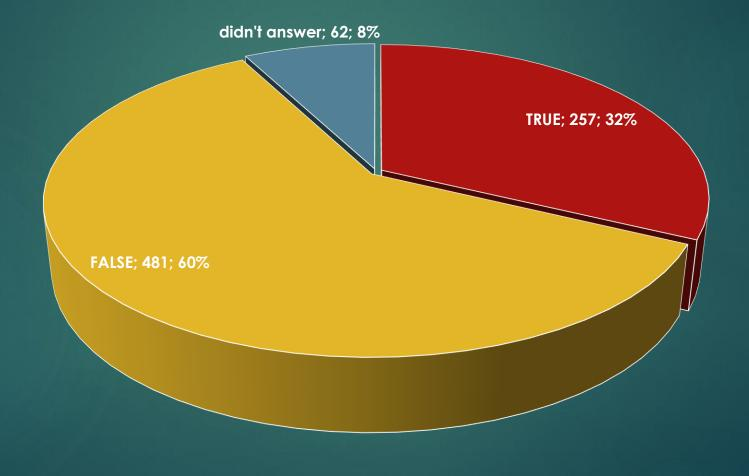


Art Nouveau artists believed in the power of crafts.



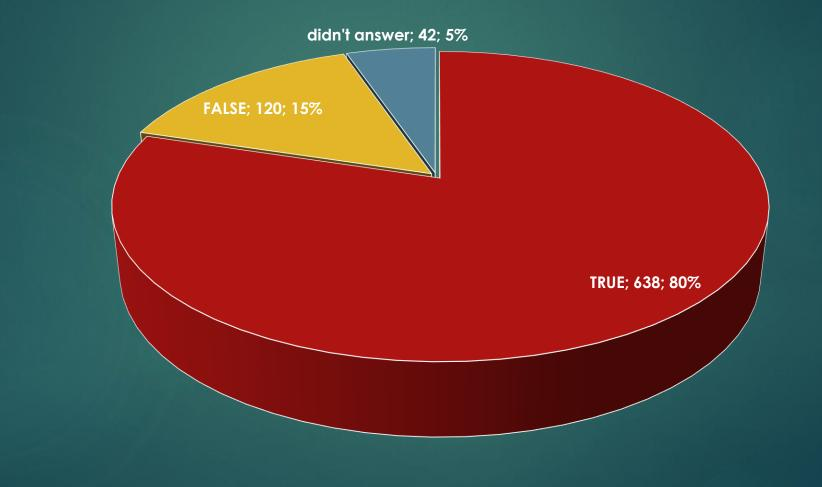


Simplicity of form is characteristic of Art Nouveau.



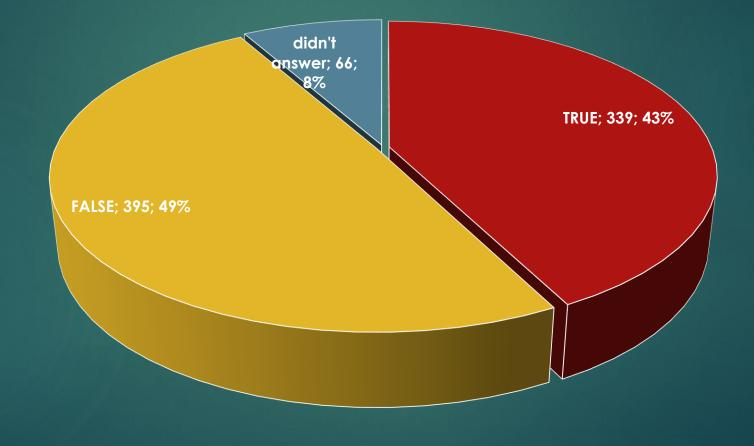


The signature marks of Art Nouveau are animated, sweeping, curving lines.



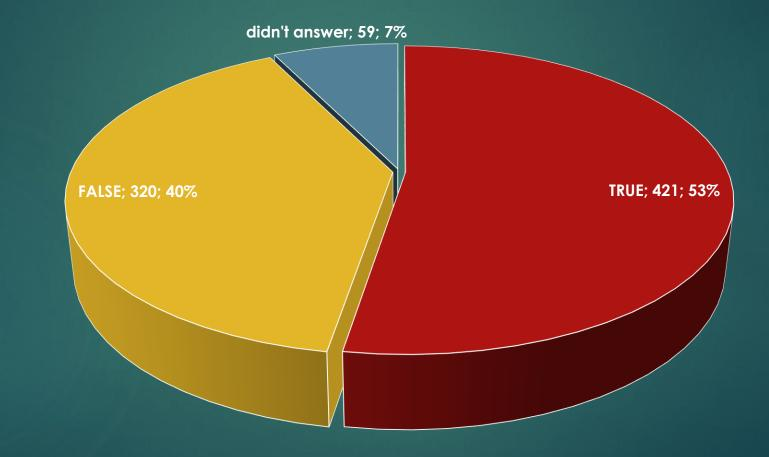


Solemnity, lofty, refined rhythm and noble proportions are characteristics of Art Nouveau.





Art Nouveau means withdrawal, since some of the artists of the time literally went out into nature.





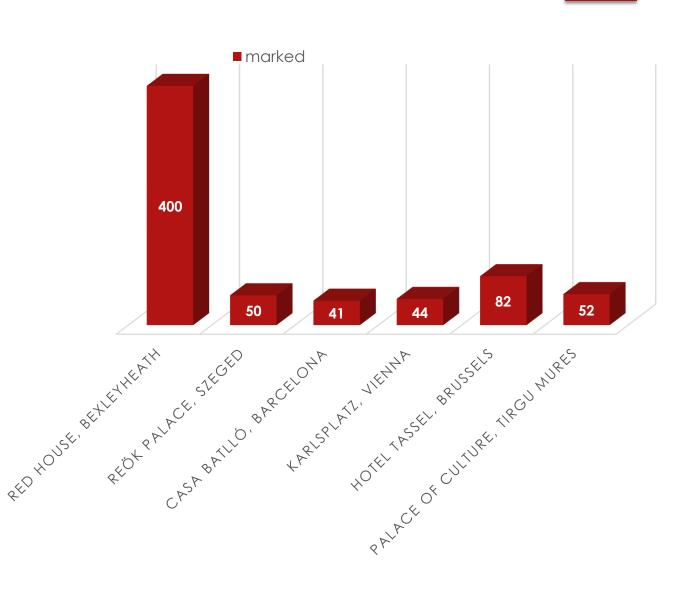
Pair up the facades of Art Nouveau buildings with their interiors!

- ► A) Red House, Bexleyheath
- ▶ B) Reök Palace, Szeged
- C) Casa Batlló, Barcelona
- ▶ D) Karlsplatz, Vienna
- ► E) Hotel Tassel, Brussels
- ► F) Palace of Culture, Tirgu Mures

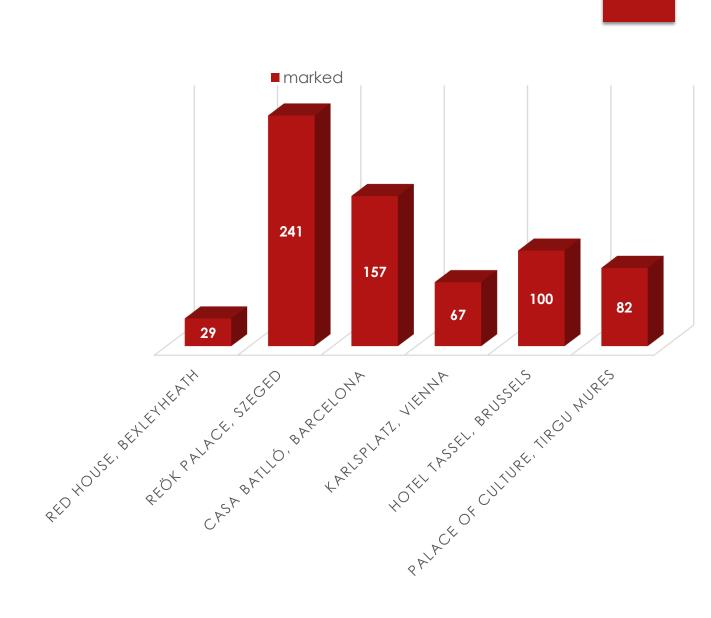
Pair up the façades of Art Nouveau buildings with their interiors



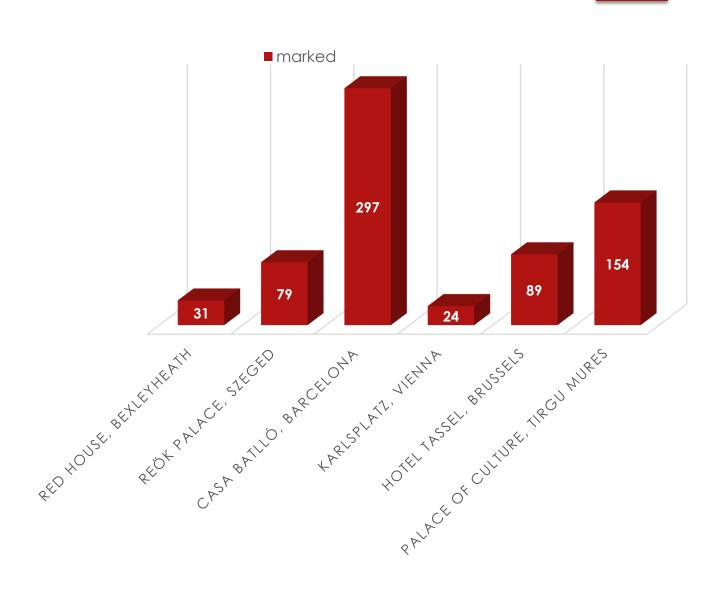
RED HOUSE, BEXLEYHEATH



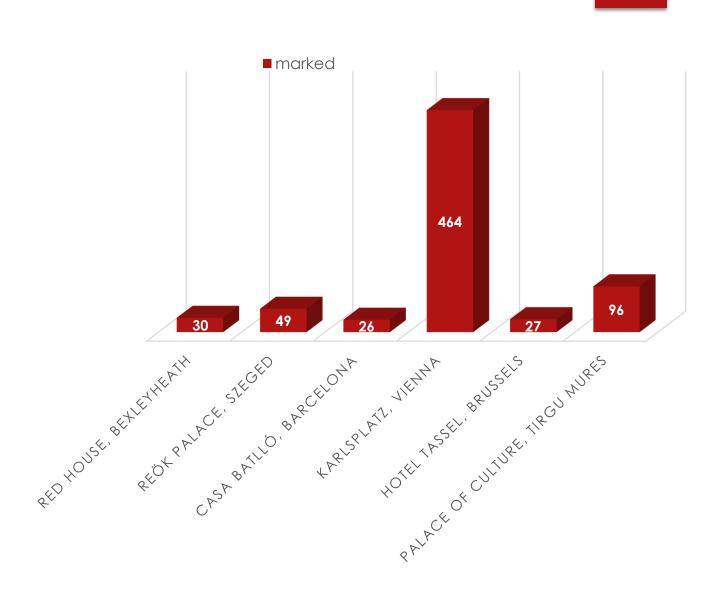
REÖK PALACE, SZEGED



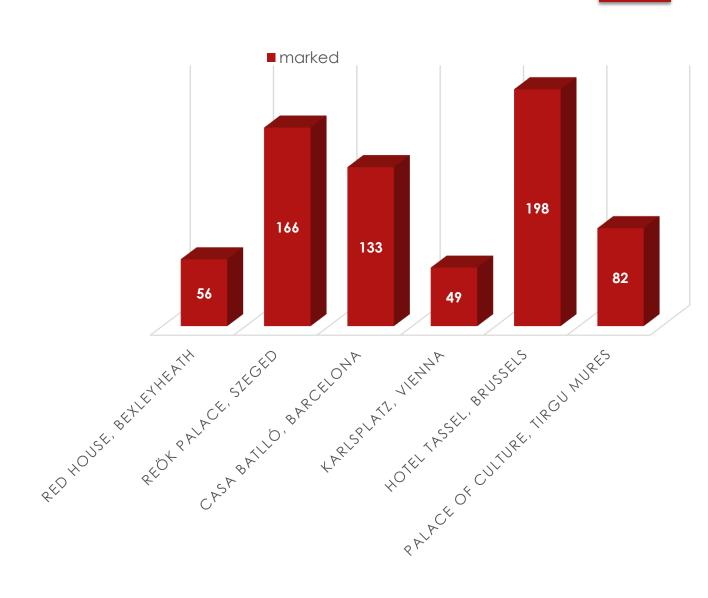
CASA BATLLÓ, BARCELONA



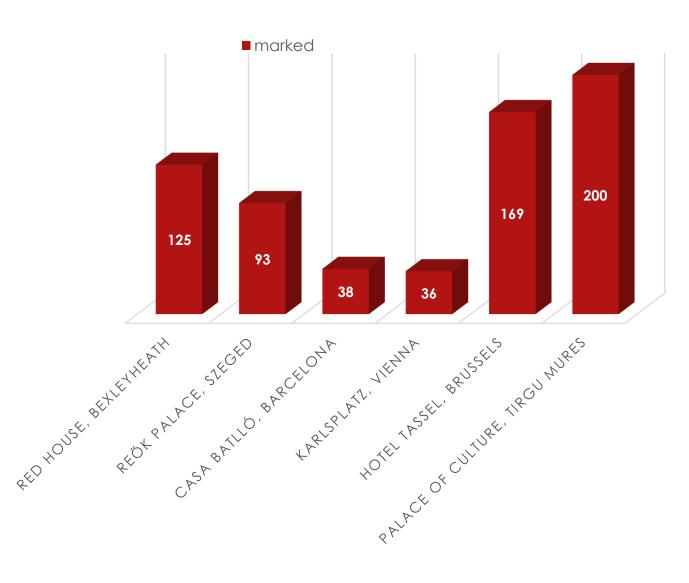
KARLSPLATZ, VIENNA



HOTEL TASSEL BRUSSELS



PALACE OF CULTURE, TIRGU MURES





DANUBE TRANSNATIONAL SURVEY

Created by Lahost Ltd. on behalf of the Museum of Applied Arts as part of the DTP3-748-2.2 project. The participation of the Hungarian partner was co-financed by the Hungarian state.

Project co-financed by the European Union funds (ERDF, IPA II).